

VOYAGER WORKBOOK



NAME:	-
COUNSELLOR:	
CLUB:	
	North England Conference
YEAR:	



CONTENTS PAGE

BASIC REQUIREMENTS	5
ADVANCED REQUIREMENTS	6
GENERAL	9
SPIRITUAL DISCOVERY	23
SERVING OTHERS (Community Service)	31
FRIENDSHIP DEVELOPMENT	37
HEALTH AND FITNESS	43
ORGANISATION AND LEADERSHIP DEVELOPMENT	51
NATURE STUDY	61
OUTDOOR LIFE	67
LIFESTYLE ENRICHMENT	75
NOTES / IMAGES etc.	79

VOYAGER CLASS BASIC REQUIREMENTS



	GENERAL			
	Requirement	(√)	Date	Signature
1	Be 14 years old and /or in Year 10 or its equivalent			
2	Be an active member of the Pathfinder Club (confirm 75% attendance)			
3	Through memorisation and discussion, explain the meaning of the			
	Adventists Youth Pledge			
4	Select and read three books of your choice from the teen Book Club List			
	SPIRITUAL DISCOVERY			
	Requirement	(√)	Date	Signature
1	Study the personal work of the Holy Spirit as it relates to mankind, and discuss His involvement in spiritual growth			
2	By study and group discussion increase your knowledge of the last-day events that led up to the second advent			
3	Through study and discussion of Bible evidence discover the true meaning of Sabbath keeping			
4	Have a current memory gem certificate			
	SERVING OTHERS			
	Requirement	(√)	Date	Signature
1	As a group or individually, invite a friend to at least one of your church or conference Teen / Youth Fellowship activities		20.00	
2	As a group or individually, help organise and participate in a project of service to others			
3	Discuss how a Christian Adventist youth relates to people in every-day situations, contacts and associations.			
	FRIENDSHIP DEVELOPMENT			
	Requirement	(√)	Date	Signature
	In group discussion and by personal inquiry examine your attitudes toward			
	a. Self-Concept			
1	b. Human Relationships – Parents, Family and Others			
	c. Earning and Spending Money			
	d. Peer Pressure			
2	List and discuss the needs of the handicapped, and help plan and participate in a party for them			
	HEALTH AND FITNESS			·
	Requirement	(√)	Date	Signature
1	Choose and complete any two requirements from the Temperance Honour			
2	Organise a Health Party. Include health principles, talks, displays, etc.			
	ORGANISATION AND LEADERSHIP DEVELO	PMENT		·
	Requirement	(√)	Date	Signature
1	Discuss and prepare a flow chart on local church organisation, and list the departmental functions			
2	Participate in local church programs on two occasions each, in two departments of the church			
3	Fulfil Requirements 3, 5, and 6 of the Stewardship Honour			
4	Complete the Drilling and Marching Honour			
	NATURE STUDY			
	Requirement	(√)	Date	Signature
1	Review the story of Nicodemus and relate it to the life cycle of the butterfly, or draw a life-cycle chart of the caterpillar giving the Spiritual			
	significance			
2	Complete a Nature Honour not previously earned			<u> </u>

OUTDOOR LIFE				
	Requirement	(√)	Date	Signature
1	With a party of not less than four, including an experienced adult counsellor, hike 25 km's in a rural wilderness area, including one night in the open or in tents. The expedition planning should be a joint effort of the party and all food needed should be carried. From notes taken, participate in a group discussion led by your counsellor, on the terrain, flora and fauna, as observed on the hike			
2	Complete one Recreational honour not previously earned			
3	Pass a test in Voyager first aid			
LIFESTYLE ENRICHMENT				
	Requirement	(√)	Date	Signature
1	Complete one Honour in Outreach Ministries, Health and Science, Household Arts, Outdoor Industry, or Vocational categories not previously earned			

ADVANCED REQUIREMENTS

GENERAL				
	Requirement	(√)	Date	Signature
1	Make a written or oral presentation on an aspect of God's law and civil			
	authority giving at least 10 principles of moral behaviour			
	SPIRITUAL DISCOVERY			
	Requirement	(√)	Date	Signature
1	Read the books of Proverbs, Habakkuk, Isaiah, Malachi, Jeremiah OR			
	complete the Junior Bible Year program			
	SERVING OTHERS / COMMUNITY OUTRE	ACH		
	Requirement	(√)	Date	Signature
1	Spend at least two hours with your Pastor, Church Elder or Deacon			
	observing them in their pastoral/case ministry			
FRIENDSHIP DEVELOPMENT				
	Requirement	(✓)	Date	Signature
1	Visit an institute for physically or mentally challenged and present a			
_	report on the visit			
	HEALTH AND FITNESS			
1	Study the effective refusal of Joseph and explain why it is important to			
	use it today			
	ORGANISATION AND LEADERSHIP DEVELO	PMENT		
1	COMPLETE THE Junior Youth Witnessing Honour			
NATURE STUDY				
1	Plan a list of at least five nature related activities that may be used for			
	Sabbath afternoons			
OUTDOOR LIVING				
1	Design and build five articles of camp furniture and design an entrance			
	for your club camp that could be used for a camporee			

	Recommended for Investiture I consider that this candidate has completed the requirements necessary to be recommended for investiture.	
Club Counsellor Sign Off	Name (printed) Signature Date	
Club Director Sign Off	Name (printed)	
Area Coordinator Sign Off	Name (printed)	
 Notes Comments Further Actions Advanced work 		

GENERAL



This section contains general information about the Pathfinder Club, information on the Pledge and Law as well as book club certificate requirements.

PERSONAL DETAILS

	Paste your photo here			
My Name is				
My Address is				
Email address				
My Date of Birth	is			
	I am Years Old			
I confirm that I am an ACTIVE MEMBER of thePathfinder Club				
Club Member Signature: Date:				
	Signature:	Date:		

Ι

PATHFINDER AIM

The Advent Message To All The World In My Generation.

PATHFINDER MOTTO

"The Love of Christ Constrains Me"

PATHFINDER PLEDGE

By the grace of God,
I will be pure and kind and true.
I will keep the Pathfinder Law
I will be a servant of God
and a friend of man

EXPLANATION – PATHFINDER PLEDGE

By the grace of God

Only as we rely on God to help us can we do His will.

I will be pure

I will fill my mind with everything that is right and true and spend my time in activities that will build a strong, clean character.

I will be kind

I will be considerate and kind, not only to my fellow man, but also to all of God's creation.

I will be true

I will be honest and upright in study, work and play and can always be counted upon to do my very best.

I will keep the Pathfinder Law

I will seek to understand the meaning of the Law and will strive to live up to it's spirit, realizing that obedience to law is essential in any organisation

I will be a servant to God

I will pledge myself to serve God first, last, and best in everything I am called upon to be or do.

I will be a friend to man

I will live to bless others and do unto them as I would have them do unto me.

PATHFINDER LAW

The Pathfinder Law is for me to:

Keep the morning watch
Do my honest part
Care for my body
Keep a level eye
Be courteous and obedient
Walk softly in the sanctuary
Keep a song in my heart
Go on God's errands

Keep the Morning Watch

I will have prayer and personal bible study each day.

Do my honest part

By the power of God I will help others, and do my duty and my honest share, wherever I may be.

Care for my body

I will be temperate in all things and strive to reach a higher standard of physical fitness.

Keep a level eye

I will not lie, cheat or deceive, and will despise dirty talk or evil thinking.

Be courteous and obedient

I will be kind and thoughtful of others, reflecting the love of Jesus in all my association with others.

Walk softly in the sanctuary

In any devotional exercise I will be quiet, careful and reverent.

Keep a song in my heart

I will be cheerful and happy and let the influence of my life be as sunshine to others.

Go on God's errands

I will always be ready to share my faith and go about doing good as Jesus did.

2. Through memorisation and discussion, explain the meaning of the Adventists Youth Pledge.

Adventist Pledge

Loving the Lord Jesus, I promise to take an active part in the youth ministry of the church, doing what I can to help others and to finish the work of the Gospel in all the world.

Meaning of the Adventist pledge:		
a. Loving the Lord Jesus,		
b. I promise to take an active part in the youth ministry of the church,		
c. Doing what I can to help others		
d. Finish the work of the Gospel in all the world.		

BOOK CLUB CERTIFICATE

[Compulsory Requirement]

- 1. Pathfinders are to read a minimum of 4 books every year. One book must be from each of the following categories:
 - a) Missions
 - b) Autobiography
 - c) Nature of Science
 - d) One book of personal choice (excluding fiction e.g novels, etc)
- 2. Juniors are to read a minimum of 40 pages.
- 3. Teens are to read a minimum of 80 pages.
- 4. Pathfinders must inform their Club Leaders/Counsellors about the choice of books BEFORE commencing to read so that the category of book and suitability can be decided upon. Club Leaders may choose to have a collection of books as reference but Pathfinders may have books at home that will fall into the categories listed above.
- 5. Upon completion, Pathfinders must prepare a summary of what they have read to include:
 - Title of Book
 - Author
 - Publisher and Year Published
 - Paraphrased, bulleted points or outline of main events or ideas.
- 6. Reports should be a minimum of 80 words for Juniors and 120 words for Teens, completed in their own time.
- 7. The Pathfinder and the Club Leader/Counsellor must date and sign each completed Book Club Certificate Report (sample Report in Leaders Book copy as required).
- 8. The completed work must be kept in the Pathfinder's folder for inspection at the Evaluation Day.

N.B. Pathfinder Reading Lists are available from the Adventist Book Centre or your pathfinder club director.

BOOK REVIEW 1 – PERSONAL CHOICE

About the Book:			
Title of Book			
Author			
Publisher			
Year and ISBN			
Plot: How does the story	y start? What happens in t	the middle? How does it end?	
Characters:		Setting:	
Who is in the story (Personality / Appe	/? What are they like earance)?	Where is the story set? What words or phrases tell you about location?	

Your Opinion:	
	t and why? Did the story have a moral (message)? Would you
recommend this book to othe	ers?
I rate this book:	
By (Pathfinder):	Date:
Reviewed Bv:	Date:

BOOK REVIEW 2 - PERSONAL CHOICE

About the Book:				
Title of Book				
Author				
Publisher				
Year and ISBN				
Plot: How does the story	y start? What happens in t	the middle? How does it end?		
	·····			
Characters:		Setting:		
Who is in the story (Personality / Appe	/? What are they like earance)?	Where is the story set? What words or phrases tell you about location?		

Your Opinion: What was your favourite part and why? Did the recommend this book to others?	story have a moral (message)? Would you
^ ^	
I rate this book:	
By (Pathfinder):	Date:
Paviawed Ry:	Date

BOOK REVIEW 3 - PERSONAL CHOICE


About the Book:		
Title of Book		
Author		
Publisher		
Year and ISBN		
Plot: How does the stor	y start? What happens in	the middle? How does it end?
Characters:		Setting:
	v? What are they like earance)?	Where is the story set? What words or phrases tell you about location?

Your Opinion: What was your favourite part an recommend this book to others.	nd why? Did the story have a moral (message)? Would you ?
I rate this book:	
By (Pathfinder):	Date:
Reviewed Bv:	Date:

SPIRITUAL DISCOVERY

The aim of this section is to discover the centrality of the Gospel in three of the major Christian doctrines.

Six sessions have been allocated for this section.



North England Conference

Study the personal work of the Holy Spirit as it relates to mankind and discuss His involvement in spiritual growth.



You will need a **BIBLE** for this requirement.

Using scripture passages from John, make an outline of the work of the Holy Spirit as Christ's ambassador to the earth — see John 14:6, John 16:7-15

The Holy Spirit	Ambassador to Planet Earth
Titles:	1
	2
	3
	4
Sent By:	
In the Name Of:	
Special Duties:	1
	2
	3
	4
	5
	6

Read Romans chapter 8, in any modern translation, and mark the texts that show how God the Father, Jesus and the Holy Spirit, work as a team to provide salvation and freedom for all of mankind.

FATHER	SON	HOLY SPIRIT

In what way is the doctrine about the Holy Spirit, good news?

By study and group discussion increase your knowledge of the last-day events that lead up to the second advent. (you may use Daniel 2 to start with)



Objective:

Make a newspaper, bulletin, or a report by interviewing the pastor on the Last-Day Events, you need to answer the following questions in the paper: (use this sheet as your plan) (also include texts).

Who's coming back and why?
Signs of the Advent:
Preparing for the Advent:

Through study and discussion of Bible evidence discover the true meaning of Sabbath keeping.

Discuss the following questions:

1. Why do we keep the seventh day as a Sabbath?
2. Why do we keep it in the way we do?
3. What are the special blessings we can expect to receive from keeping
holy the Sabbath?
4. What sort of activities should we allow ourselves to engage in on the Sabbath?
5. How can we be more creative in our approach to Sabbath keeping?

Requirement 4 Hold a current Memory Gem Certificate



Memorise seven Bible texts – ONE from each of the seven categories below for each class. (You may use whichever version of scripture you wish)

	VOYAGER CLASS	
I. GREAT PASSAGES	II. SALVATION	III. DOCTRINE
a. Jer 15:16	a. Matt 11:28-30	a. Heb. 11: 3 b. Rev. 14.6-14
b. 1 Tim. 2:15	b. John 17:3	c. John 6:40
c. Gen. 2:2,3 d. Option	c. John 15:5,7 d. Matt. 10:32,33	d. Rev. 21:1-4 e. Ex. 20:8-11
IV. PRAYER	V. RELATIONSHIPS	f. Option VI. BEHAVIOUR
a. Mark 11: 25 b. 1 John 5:14,15 c. Matt. 21:22 d. Option	a. 1 Cor. 13 b. Heb.10:24-25 c. Gal. 6: 1,2 d. Matt. 11:28-30 e. Option	a. Gal. 5: 22, 23 b. Micah 6:8 c. Isa.58:13 d. Matt. 5:8
	VII. PROMISES/PRAISE	
	a. Rom. 8:28 b. Ps. 103:1-5 c. Ps. 15:1,2	
	d. Matt. 24:44 e. Ps.91:1-6	
	f. Option	

Write your seven chosen bible texts below:

Bible Verse	Verse / Summary	Signature
	Sible Verse	Sible Verse Verse / Summary Verse / Summary

SERVING OTHERS



The aim of this section is to create opportunities for the Voyager to be of service to others and to model Christ's love and care.

version 3.3

As a group, or individually, invite a friend to at least one of your church or conference teen/youth fellowship activities:

i.e. sabbath school, pathfinder activities, fun day, teen camp, party, recreational activity

Person 1:	
Name	
Event	
Date	
Comments:	
Person 2:	
Name	
Event	
Date	
Comments:	
Person 3:	
Name	
Event	
Date	
Comments:	

As a group or individually, help organise and participate in a project of service to others:



You can speak to your COMMUNITY SERVICE leader in church for this requirement and participate in one of their planned activities.

ACTIVITY:
Pictures / Sketches / etc.

Discuss how a Christian Adventist youth relates to people in the usual everyday situations, contacts and associations.

Points for discussion:

1. Who are the daily contacts that you meet?
What differences are there between you and your non-Adventist friends and contact? Discuss.
3. How do you use these differences to make it possible to establish a friendship?

4. Discuss the power of influence.a. How you are able to influence others.b. How others influence you.

Remember that because our human natures have a bias towards wrong, it is easier for people to go the wrong way, rather than follow Jesus.

The Christian teen must be insulated from the crowd, but not isolated from it.

Compromise of standards or convictions is detrimental in making friends, but isolation is not acceptable either.

"The influence of every man's thoughts and actions surrounds him like an invisible atmosphere which is unconsciously breathed in by all who come in contact with him" (ST, p. 111)

"The true Christian does not choose the company of the uncommitted for the love of the atmosphere surrounding their unreligious lives or to excite admiration and secure applause. The society of unbelievers will do us no harm if we mingle with them for the purpose of connecting them with God and are strong enough to withstand their influence" (ST, pp. 112, 113).

FRIENDSHIP DEVELOPMENT



The purpose of this section is to provide opportunity for the Pathfinder to experience the joy and happiness of being with others.

Requirement 1

In group discussion and by personal inquiry examine your attitudes toward two of the following topics:

- A. Self-concept.
- B. Human Relationships Parents, Family and Others.
- C. Earning and Spending Money.
- D. Peer Pressure.

TOPIC 2:	

Requirement 2

List and discuss the needs of the disabled, and help plan and participate in a party for them



Objective:

To develop a responsibility toward those who may be different yet still have the same basic needs of friendship in spite of physical impairments that tend to isolate

Needs of the Disabled	Draft Party Plan
Summary of Discussion / Views	

HEALTH AND FITNESS



The aim of this section is to give practical guidelines which will help to strengthen the Voyager's desire to care for their mind and body.

version 3.3

1. Choose and complete at least two requirements from the Temperance Honour.

TEMPERANCE

1. Memorise and sign the Temperance Pledge

"Realizing the importance of healthy body and mind, I promise, with the help of God, to live a Christian life of true temperance in all things and to abstain from the use of tobacco, alcohol or any other narcotic."

2. Memory work

Memorise 3 Bible verses and 3 Spirit of Prophecy quotations from the following:

Bible Verses

- a. Romans 12:1, 2
- b. 1 Cor. 10:31
- c. 1 Cor. 6:19, 20
- d. Proverbs 20: 1
- e. Galatians 5:22, 23
- f. 3 John 2

Spirit of Prophecy

- a. "True temperance teaches us to abstain entirely from that which is injurious, and to use judiciously only healthful and nutritious articles of food." Temperance, p. 3.
- b. The only safe course is to touch not, taste not, handle not, tea, coffee, wines, tobacco, opium, and alcoholic drinks." Counsels on Diet and Foods, p. 428.
- c. "...temperance alone is the foundation of all the graces that come from God, the foundation of all victories to be gained." Temperance, p. 201.
- d. "A pure and noble life, a life of victory over appetite and lust, is possible to everyone who will unite his weak, wavering human will to the omnipotent, unwavering will of God." Temperance, p.113.
- e. "Tobacco is a slow, insidious, but most malignant poison. In whatever form it is used, it tells upon the constitution; it is all the more dangerous because its effects are slow and at first hardly perceptible." Ministry of Healing, pp. 327, 328.

3. Do four of the following:

You should refer to AYBL (Adventist Youth for Better Living) Manual for details.

- a. Write and deliver a five- to eight-minute speech (oration).
- b. Write an essay on alcohol, tobacco, drugs, or physical fitness of from 150 to 200 words and your commitment to a healthy lifestyle.
- c. Write a four-line jingle on a Drug Prevention topic. d. Draw/make a poster 22" x 28" that tells about the harmful effects of a drug, tobacco, or alcohol.
- d. Make a substance abuse exhibit for a local shopping mall, library, or school.
- e. Make a scrapbook of at least 20 pages showing Drug Prevention advertisements.
- f. Share with at least five other persons what you have accomplished from the above list and obtain their signed Temperance Pledges (immediate relatives not included).

4. Know and explain:

- a. The reason behind the warning on the cigarette packet: "Warning-smoking is a health hazard."
- b. Seven ingredients of tobacco smoke:
 - 1) Nicotine
 - 2) Arsenic
 - 3) Formaldehyde
 - 4) Carbon monoxide
 - 5) Cyanide
 - 6) Phenolbenzophyrine
 - 7) Amonia
- c. Emphysema, cirrhosis, addiction
- d. The effects of tobacco, alcohol, drugs and pregnancy
- 5. Read the chapter "Stimulants and Narcotics" in Ministry of Healing. Be able to discuss briefly or provide a written summary approximately two or three paragraphs in length.
- 6. After studying the following materials, list three things that contribute to temperance and good health. (Other than abstaining from that which is harmful.)
 - a. Temperancep.139 paragraph I
 - b. Counsels on Diet and Foods, p. 406 paragraph I
 - c. Temperance, p.140 paragraph 2
 - d. Temperance, p.143 paragraph 3
 - e. Counsels on Health, p. 127 paragraph 4
 - f. Temperance, p. 148 paragraph 2

7. Discuss and role play-What would you do if...

- a. Your best friend asks you to try a cigarette?
- b. A classmate offers you money to sell marijuana? c. an older relative offers you a drink of beer?
- c. The smoke from a stranger's cigarette is bothering you?
- d. A friend invites you to smoke marijuana?
- e. You are at a party with a friend, he gets drunk and insists on driving you home?

REQUIREMENT:	

REQUIREMENT:
REQUIREMENT:
DECUIDEMENT.
REQUIREMENT:

Requirement 2 Organise a health party. Include health principles, talks, displays, etc.



ObjectiveTo demonstrate that the ideals of healthful eating and good fun are harmonious

Event			
Theme			
Date			
Items Required:	Team and Responsibilities:		
Event Review:			

Planning a Health Party

- 1. Determine how many people you want to cater for.
- 2. What will the age group be? You may like to organise a party for a group of local children, who are underprivileged, or your school friends, your younger brother or sister's birthday, the senior citizens who never get out of their homes. There is a wide scope for the type of party and who you will invite to it.
- 3. Will the party include a formal meal or a buffet meal?
- 4. Choose your colour scheme: The colour scheme can be shown in your choice of napkins, place mats, invitations, or in your choice of dishes, whether it be china, glass, wood or pottery. If it is a casual buffet style meal, in the colour of paper plates and cups used.
- 5. Choose the menu according to the type of people you are having at your party, also whether it is a formal or buffet meal and according to the weather, hot or cold.
- 6. Give yourself plenty of time for the planning and preparation of your party and invite a friend or friends to assist you if you feel the need.

Remember that the ideal of this party is to show your guests how attractive and palatable a healthful diet can be. The Nature's Way Cookbook will give you all the ideas you need and you will be amazed how many of your own creative ideas you will be able to come up with. Just remember the simpler and more natural the food is presented, the easier it is for you and the others to digest it. All paging referred to in the following suggested menus, is from "Nature's Way Vegetarian Cookery in a Nutshell."

Summer Formal Meal

- Appetizer cool fruit drinks.
- Entree fruit soup, one or two fruit sweets, or a very small salad serving.
- Main Course A small variety of mixed salads, a plain salad platter, very attractively presented, with a high protein dish.
- Sweets A summer fruit salad with yogurt or whipped cream or a halved melon filled with different varieties of chopped fruit topped with coconut or sunflower seeds.
- Nibbles for the Table Mixed fruit balls or fruit logs made from dried fruit page
- 141,142. Whole meal-oat crackers, p.126, and fruit spreads (dips) or avocado dip, pp
- 80-84. Bowl of mixed nuts and if no fruit balls, have a bowl or platter of dried fruit.

Summer Buffet Meal

- Fruit drinks (have a punch bowl filled with fruit punch)
- Set up a table full of mixed salads, high protein dishes that suit salads, fried rice platters of fresh fruit (pieces or whole). Half a watermelon scooped out and filled wit fresh fruit salad. Bowls of nuts, dried fruit, sunflower seeds and whole meal oa crackers with fruit or savoury dips.

Winter Formal Meal

- Appetizer fruit drink
- Entree hot soup, suggestion, sunflower soup.
- Main Course Choose 3 or 4 vegetables including, green, yellow and starch vegetable and add a high protein dish. Do the vegetables very attractively and do not over-cook.

Winter Buffet Meal

- Have warm and cool drinks available.
- Have a table full of steamy hot vegetables, include bowl of corn on the cob. Have maybe two varieties of high protein dishes, (legumes, pp 34-42), a platter of hot savoury rolls, p 51; maybe a whole meal pizza, p. 48; plate of sweet rolls and bowl of mixed fruit balls.

ORGANISATION AND LEADERSHIP DEVELOPMENT



..

Describe function of the following: CONFERENCE		0.101	RCH O	RGANISATIONAL STRUCTURE:
CONFERENCE PASTOR CHURCH BOARD List below local Church departments in their relevant grouping and describe their function: CHURCH DEPARTMENT FUNCTION				
CONFERENCE PASTOR CHURCH BOARD List below local Church departments in their relevant grouping and describe their function: CHURCH DEPARTMENT FUNCTION				
CONFERENCE PASTOR CHURCH BOARD List below local Church departments in their relevant grouping and describe their function: CHURCH DEPARTMENT FUNCTION				
CONFERENCE PASTOR CHURCH BOARD List below local Church departments in their relevant grouping and describe their function: CHURCH DEPARTMENT FUNCTION				
CONFERENCE PASTOR CHURCH BOARD CHURCH DEPARTMENT CHURCH DEPARTMENT FUNCTION CHURCH DEPARTMENT FUNCTION				
CONFERENCE PASTOR CHURCH BOARD CHURCH DEPARTMENT CHURCH DEPARTMENT FUNCTION CHURCH DEPARTMENT FUNCTION				
CONFERENCE PASTOR CHURCH BOARD List below local Church departments in their relevant grouping and describe their function: CHURCH DEPARTMENT FUNCTION				
CONFERENCE PASTOR CHURCH BOARD List below local Church departments in their relevant grouping and describe their function: CHURCH DEPARTMENT FUNCTION				
CHURCH BOARD List below local Church departments in their relevant grouping and describe their function: CHURCH DEPARTMENT FUNCTION	Descr	ibe function of the foll	lowing	:
CHURCH BOARD List below local Church departments in their relevant grouping and describe their function: CHURCH DEPARTMENT FUNCTION		CONFERENCE		
List below local Church departments in their relevant grouping and describe their function: CHURCH DEPARTMENT FUNCTION		PASTOR		
TOHOUS CHURCH DEPARTMENT FUNCTION CHURCH DEPARTMENT FUNCTION		CHURCH BOARD		
TOHOUS CHURCH DEPARTMENT FUNCTION CHURCH DEPARTMENT FUNCTION				
DEPARTMENT DEPARTMENT DEPARTMENT FONCTION	List be	elow local Church dep	artmer	nts in their relevant grouping and describe their function:
CHURCH BODY ADMINI				FUNCTION
CHURCH BODY ADMINI	1			
CHURCH BODY ADMINI	Z			
CHURCH BODY	ATION			
CHURCH BODY	STRATION			
	MINISTRATION			
	ADMINISTRATION			
	ADMINI			
	ADMINI			
ALINIMO MACONING CONTRACTOR CONTR	ADMINI			
MAUNITY	ADMINI			
Σ Σ Σ Σ O	ADMINI			
ΣO	CHURCH BODY ADMINI			
	CHURCH BODY ADMINI			

1. Discuss and prepare a flow chart on local church organisation and list the departmental functions.

2. Participate in local church programs on two occasions each, in two departments of the church:

ACTIVITY 1:
ACTIVITY 2:



Objective:

To provide for the Voyager to experience the joy and satisfaction of sharing their faith and talents by involvement in church life

3. Fulfil requirements 3, 5, and 6 of the Stewardship Honour.



An understanding of a Christian's relationship for his time and money is essential for strong church leadership.

3. Learn what is done with the tithe in your local church, your local conference, your union, and the General Conference (Division).
A presentation by your church treasurer or conference personnel is a good way to find out. A visit to your local conference office for a gets-acquainted tour might also be a good idea.

- 5. Keep a chart on how you spend your time for one weekend and one weekday. In the chart, make a list of how much time you spend in the following areas:
 - a. Work for pay
 - b. Family time
 - c. Personal devotions
 - d. Public worship
 - e. Family worship
 - f. Fun things
 - g. Reading
 - h. Television
 - i. Meals
 - j. Sleep

- k. Personal needs
- I. Class time
- m. School study
- n. Travel
- o. Music Lessons
- p. Music Practice
- q. Home chores
- r. Shopping
- s. Etc. (Specify)

For each day, be sure your time adds up to 24 hours. After completing the chart, discuss with your pastor or counsellor your responsibility in the stewardship of your time

Additional S	pace for Requirement 5:
6. Do one of the following:	g job or an allowance, make a list of how you spend
your money for one month.	g job or an allowance, make a list of how you spend
 b. If you are not in the category ab income of £50.00 a month in the 	oove, make a list of how you would spend an
√ Clothes	√ Entertainment
√ Personal items (toiletries) √ School supplies	√ Gifts √ Tithe and offerings
√ Food (eating out)	√ Transportation
From your list determine what percents	ago of your total income is spent on each item. After
	age of your total income is spent on each item. After discuss with your Pastor or counsellor the
advantages of a budget and how to sta	y within a budget.

Additional Space for Requirement 6:	

4.	Complete one honour not previously earned in Outreach Ministry, Vocationa
	or Outdoor Industries.



Please insert completed Honour Requirements and any other supporting evidence i.e. photos.

HONOUR COMPLETED:	
	Signature

NATURE STUDY



The purpose of this section is to introduce the Voyager to the thrill of discovering God's Book of Nature

61

1. Review the story of Nicodemus and relate it to the life cycle of the butterfly, or draw a life-cycle chart of the caterpillar giving the spiritual significance.

"Create in me a clean heart, 0 God; and renew a right spirit within me" (Psalm 51:10).

"The heavens declare the glory of God; the skies proclaim the work of his hands. 2
Day after day they pour forth speech; night after night they display knowledge. 3
There is no speech or language where their voice is not heard. [1] 4 Their voice [2] goes out into all the earth, their words to the ends of the world. In the heavens he has pitched a tent for the sun, 5 which is like a bridegroom coming forth from his pavilion, like a champion rejoicing to run his course. 6 It rises at one end of the heavens and makes its circuit to the other; nothing is hidden from its heat. 7 The law of the LORD is perfect, reviving the soul. The statutes of the LORD are trustworthy, making wise the simple. 8 The precepts of the LORD are right, giving joy to the heart. The commands of the LORD are radiant, giving light to the eyes. 9 The fear of the LORD is pure, enduring forever. The ordinances of the LORD are sure and altogether righteous. 10 They are more precious than gold, than much pure gold; they are sweeter than honey, than honey from the comb. 11 By them is your servant warned; in keeping them there is great reward. 12 Who can discern his errors? Forgive my hidden faults. 13 Keep your servant also from willful sins; may they not rule over me. Then will I be blameless, innocent of great transgression. 14 May the words of my mouth and the meditation of my heart be pleasing in your sight, O Lord, my Rock and my Redeemer." (Psalms 19, NIV).

Our Best Friend, Creator, King, and Judge is also our Savior. But Jesus doesn't save us in our sinful state and leave it at that. He has promised to show us all the way to perfection, if we will let Him.

When Jesus met with Nicodemus that night nearly two thousand years ago, He presented for our consideration a truth that has been very difficult to imagine—the fact that accepting Jesus as our personal Savior is like being reborn. Nicodemus asked the right question for one who hasn't yet accepted Jesus: "How can a person be born a second time when they have already been born?" Of course, Jesus was not talking about physical birth. He wanted Nicodemus, as well as you and me, to understand that becoming a Christian begins a life-long process; actually it is a process that will last forever--that of becoming more and more like Jesus in every way. There are several illustrations in the natural world that make this difficult concept easier to understand.

The transformation of a caterpillar into a butterfly must be the very best illustration in all of nature about the transformation of the sinner into a Christian. Other illustrations are the development of a seed into a full-grown plant, and the growth of an animal from conception and embryo to full adult. No matter which illustration you choose to use to make the point, it is important to relate to the concept of inheritance. Much of what we are is determined by the genes that we get from our parents. Since we are born into a sinful world and have inherited all of the inclinations and weaknesses that sin has brought upon the world, we have little hope in and of ourselves of ever attaining the qualities that will make us ready for heaven.

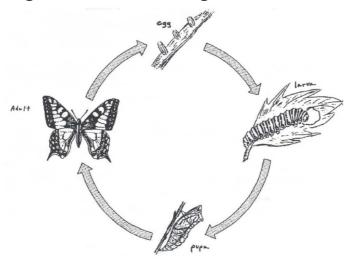
Jesus has promised to actually re-create us--to create us anew; to renew our minds.

Jesus will work all manners of miracles within our being if we simply ask Him to and then cooperate with Him as He brings it about. Changes automatically occur in the caterpillar, but the caterpillar does have to eat in order to grow, and it has to grow in order to fulfill the cycle that eventually brings it to the

63

butterfly stage. The caterpillar has inherited all of the characteristics and instructions to become a butterfly; it simply follows the programmed directions and becomes a butterfly. We are born without the natural directions to become citizens of heaven. We must be born again so that we can inherit a new set of genes--a new set of directions for development into mature Christians. And when we have been born again in this manner—and Jesus is living within us--it is as natural for us to develop Christ-like characters as it is for the caterpillar to develop wings and flyaway as a butterfly.

Explain Spiritual significance of each stage below:



Thoughts on Topic:

Requirement 2

Complete a Nature Honour not previously earned.



Please insert completed Honour Requirements and any other supporting evidence i.e. photos.

HONOUR COMPLETED:		
	Signature	

OUTDOOR LIFE



The purpose of this section is to have the Voyager continue developing their outdoor living and safety skills.

67

1. With a party of not less than four including an experienced adult counsellor, hike 25 km in a rural wilderness area, including one night in the open or in tents.

The expedition planning should be a joint effort of the party and all food needed should be carried.

Participate in a group discussion led by your counsellor, of the terrain, flora and fauna, as observed on the hike:



Objective:

To increase out-of-door skills and to provide a deeper appreciation of flora and Fauna

In preparation for the expedition include the following information and training:

- 1. Practice the use of a compass in plotting a course on the survey maps and in the compass games included under the Teaching Methods. (Maps are 1:25,000 Topographical Maps).
- 2. Chart the course for the hike.
- 3. Plan the food supply, clothing and equipment needed.
- 4. Take a small notebook and make a log of your hike. See example in AY Silver Award.

Fire addition Manua			
Expedition Venue			
Date			
Items Required:	Personal Plan / Goals:		
Expedition Review:			

Requirement 2 Complete One Recreational Honour not previously earned.



Please insert completed Honour Requirements and any other supporting evidence i.e. photos.

HONOUR COMPLETED:	
	Signature

Requirement 2 Pass a test in Voyager First Aid



Completion of the CPR Honor also satisfies this requirement

VOYAGER FIRST AID NOTES

Study the notes below in preparation for the First Aid Test.

Expired Air Resuscitation - E.A.R. (or Mouth to Mouth Resuscitation) must begin immediately when breathing stops, i.e. no rise and fall of chest is evident.

Method:

- 1. Clear mouth and airway -- remove obstructions and debris.
- 2. Tilt head well back opens airway and prevents relaxed tongue blocking airway.
- 3. With victim's nostrils pinched closed, the operator takes a breath, open his mouth wide so as to make an airtight seal around the victim's mouth, and breathes into the victim watch to see chest rise takes about 1 second.
- 4. Operator removes his mouth from the victim's mouth and watches chest falltakes about 3 seconds.
- 5. Repeat operations 3 and 4 until victim's breathing returns. Operations 3 and 4 constitute 1 inflation and takes 4 5 seconds for an adult and 3 4 seconds for a child. When beginning E.A.R. give 4 rapid inflations, then continue at a normal rate of 12 -15 inflations per minute for adult, 15-20 per minute for children, and 20-25 per minute for babies. Blow sufficient air to make victim's chest rise a "normal" amount only a gentle puff will be needed for a baby.
- 6. When recovered, place victim in coma position and observe closely. Vomiting may accompany recovery.

Unless asphyxia is treated promptly, the heart will eventually stop beating and death will result.

Cardiac arrest may also occur in conditions such as heart attack, electric shock.

External Cardiac Compression - E.C.C. (Closed Chest Massage) must begin as soon as the heart stops beating - check for carotid pulse.

Method:

- 1. Lie casualty on his back on a firm surface.
- 2. Kneel beside victim and locate the lower half of the sternum (breast bone).
- 3. Place the heel of one hand over the center of the lower half of the sternum, and the heel of the other hand on top of the first keep fingers raised and off the chest.
- 4. Keeping arms straight, rock forward, pressing down briskly on the sternum to depress it about 5 cm in an adult.
 - For a child press with I hand depress sternum about 3 cm. For a baby press in center of sternum with 2 fingers depress sternum about 2 cm.
- 5. Rock back, releasing pressure but maintaining contact.
- 6. Repeat operations 4 and 5 at a rate of the normal pulse, i.e. about 80 per minute adult and 100 per minute child and baby.

Cardio-Pulmonary Resuscitation - C.P.R. - is the combination of E.A.R. and E.C.C. and needs to be used when the heart stops.

™One Operator

Give 15 heart compressions, then 2 quick inflations.

™ Two Operators

Give 5 heart compressions, then 1 quick inflation.

Repeat until victim recovers. Check for pulse every 2 minutes while giving resuscitation.

Mouth-to-Nose

Procedure for mouth-to-nose is basically the same as for mouth-to-mouth.

- To seal airway close victim's mouth and seal lips by pressing lower lip onto the upper lip with the thumb.
- Take a deep breath, open your mouth as wide as possible and place over victim's nose, but do not pinch nostrils together with you lips. Continue as for mouth-to-mouth.

Children - Handle Gently.

After clearing the airway, support the jaw without tilting the head backwards. Keep your hand away from the soft tissue of the neck. It may be difficult to achieve a clear airway, but unless this is done, air will be blown into the stomach.

For babies and small children, it is necessary to cover both mouth and nose with your mouth before you blow into the lungs.

Over-blowing can cause distension of the stomach so blow just enough to cause the chest to rise. Wait until the child exhales and repeat – 20 times a minute.

Call for help: If you are confronted with an emergency, stay with the victim, start resuscitation and call for help.

Do NOT leave the victim.

Once breathing stops you have only 4 minutes before the brain suffers irreversible damage, so begin Expired Air Resuscitation immediately.

Practice

Be prepared for an emergency.

Technical skill is achieved only by repeated practice. For information on classes, contact:

- Local Ambulance
- Red Cross Society
- National Heart Foundation

Method of Testing

The instructor will give an examination.

Voyager first aid does not complete the First Aid Honour, nor is a certificate awarded.

74

LIFESTYLE ENRICHMENT



..

75

version 3.3


1. Complete one Honour in Outreach Ministries, Health and Science, Household Arts, or Vocational categories not previously earned.



Please insert completed Honour Requirements and any other supporting evidence i.e. photos.

HONOUR COMPLETED:	
	Signature

Notes, images etc.



Please use blank pages for additional information, projects and Advanced Requirement demonstration and activity details.